

Constant Current LED Driver **Model Number** AC25CT700KT2Q

Input Voltage: 120 VAC (±10%) Input Frequency: 60 Hz Dimming: Leading Edge TRIAC Surge Protection: 2 Kv Side Mount/Leads Multi-Switching Current

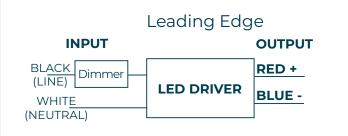
TRIAC/Phase Cut Dimming Leading Edge Dimming Driver

PHYSICAL DIMENSIONS:

ACTUAL SIZE Length: 2.88" Width: 1.43" Height: 1.07" C25CT700KT2Q LED DRIVER Mounting: 2.68" Weight: 0.15 lbs. CC. TYPE CLASS P 800-375-6355

ELECTRICAL SPECIFICATIONS:												
Output Power Max	Input Power	Input Current	Min. PF (full load)	Max. THD (full load)	Output Voltage	Output Current	T case Max.	Min. Starting Temps.	IP Rating	Dimming Protocol	Dimming Range	Efficiency Up To
25 W	28.6 W	0.27 A @ 120 V	>0.9	<20	22-36 V	700 mA ±5%	75° C	0° C	20	Phase Cut	≤5 to 100% Dim-to-Off	83%
18 W	20.5 W	0.17 A @ 120 V	>0.9	<20	22-36 V	500 mA ±5%	75° C	0° C	20	Phase Cut	≤5 to 100% Dim-to-Off	83%
12.6 W	14.7 W	0.12 A @ 120 V	>0.9	<20	22-36 V	350 mA ±5%	75° C	0° C	20	Phase Cut	≤5 to 100% Dim-to-Off	83%

WIRING:



LENGT	TH:	
-		
	6" 6"	6" Blue 6"

APPROVED DIMMERS:

**Dimmer Compatibility Chart on page 2

To order or consult with one of our engineers, contact us at: 800-375-6355 / aceleds.com





©2023 27Mar2023

SAFETY & PERFORMANCE:

- Class P Listed
- Class A sound rating
- No PCBs
- Open/Short Circuit Protection
- \cdot LED driver has a life expectancy of 50,000 hours at Tcase of ${\leq}75^{\circ}{\rm C}$
- Warranty: 5 yrs based on max case temp of 75°C*
- Input/Output Isolation
- Surge Protection (2 KV)
- Title 24 Compatible (Depending on LED)
- FCC part 15 Class B (Without Dimmer)
- Class 2

INSTALLATION:

- LED drivers shall be installed inside electrical enclosures
- Max Remote installation distance is 33 ft
- 22 AWG 600V/105C tinned stranded copper lead-wires are required to use in installation

*ACE LEDS/AC LED Power Designs warrants to the purchaser that each LED Driver will be free from defects in material or workmanship for a period of 5 years from date of manufacture when operated at max case temp of up to ≤75°C when properly installed and under normal conditions of use. See <u>aceleds.com</u> for complete warranty policy.

LEADING EDGE DIMMER COMPATIBILITY

Manufacturer	Model	Dimming Type
Leviton	6674	LEADING
Leviton	6684	LEADING
Leviton	RPI06	LEADING
Leviton	IPI06	LEADING
Lutron	NTLV-600	LEADING
Lutron	DV-103P	LEADING
Lutron	Skylark S-600P	LEADING
Lutron	DVCL-153P	LEADING

****Dimming Rate variable depending on Dimmer and LED Light source**



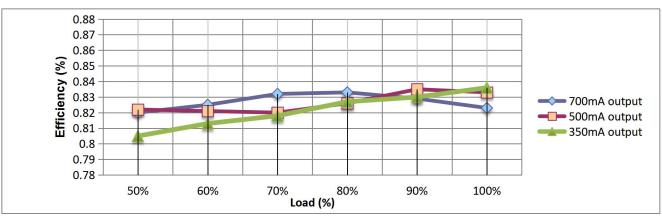
3401 Avenue D, Arlington, TX 76011 800-375-6355 • aceleds.com

Data is based upon tests performed by ACE LEDS in a controlled environment and representative performance. Actual performance can vary depending on operating conditions. Specifications are subject to change without notice. All specifications are nominal unless otherwise noted.

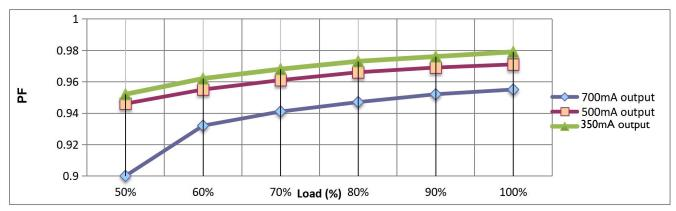


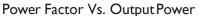


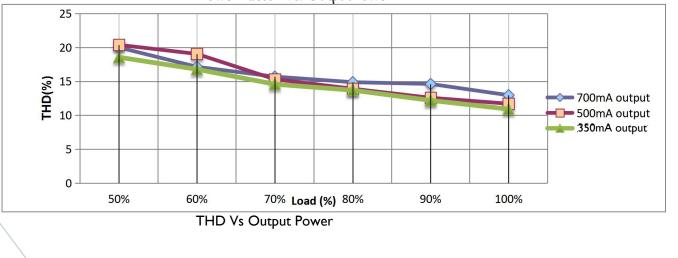
PERFORMANCE METRICS: AC25CT700KT2Q











3401 Avenue D, Arlington, TX 76011 800-375-6355 • aceleds.com

Data is based upon tests performed by ACE LEDS in a controlled environment and representative performance. Actual performance can vary depending on operating conditions. Specifications are subject to change without notice. All specifications are nominal unless otherwise noted.





©2023 27Mar2023

E332747