





Model Number AC-84CD2I00ATFY AC84CD2I00ATBFY

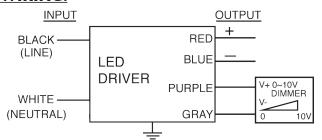
Input Voltage: I20-277V Input Frequency: 50/60Hz

Side and Bottom Mount/Leads Options

ELECTRICAL SPECIFICATIONS:

Output Power Max.	Input Power	Input Current	Minimum PF (full load)	Max. THD (full load)	Output Voltage	Output Current	T case Max.	Minimum Starting Temp.	IP Rating	Efficiency Up To	Dimming Protocol	Dimming Range
84W	95W	0.79A @ I20V 0.3A @ 277V	>0.9	<20%	24-40V	2100mA±5%	90° C	-40° C	64	88%	0 to 10V	10 to 100%
70W	80W	0.67A @ 120V 0.29A @ 277V	>0.9	<20%	24-40V	1750mA±5%	90° C	-40° C	64	87%	0 to 10V	10 to 100%
56W		0.54A @ I20V 0.24A @ 277V		<20%	24-40V	1400mA±5%	90° C	-40° C	64	86%	0 to 10V	10 to 100%

WIRING:



Lead Lengths							
Black	5.9"	Blue	5.9"	Purple	5.9"		
White	5.9"	Red	5.9"	Gray	5.9"		

PHYSICAL:



Bottom Mount Option Model Number: AC84CD2100ATBFY

Hot Spot

Dimensions	
Length	9.5"
Width	2.4"
Height	1.46"
Mounting	8.9"

Driver Option:

- 12V Output Tap Wire
- IP 67 Rating

- 10% dimming, Dim-To-Off and 1%
- 10Kv Surge Protection

Consult Factory for model number and form factor

SAFETY & PERFORMANCE:

- UL US Class 2
- cUL LVLE
- UL Outdoor Type I
- · Class A sound rating
- No PCBs

- Open/Short Circuit Protection
- LED driver has a life expectancy of 50,000 hours at Tcase of ≤75°C
- LED driver has a life expectancy of 100,000 hours at Tcase of ≤65°C
- Warranty: 5 yrs based on max case temp of <75°C; 3 yrs based on max case temp of 90°C*
- Input/Output Isolation
- FCC Title 47 CFR Part 15
- Surge Protection (3 KV)

INSTALLATION:

- LED drivers shall be installed inside electrical enclosures
- 18 AWG 600V/105C tinned strand copper lead-wires are required for installation
- Max Remote installation distance is 18 ft
- LED driver cases should be grounded



*AC Electronics/AC LED Power Designs warrants to the purchaser that each LED Driver will be free from defects in material or work-manship for a period of 5 years when operated at max case temp of up to <75°C; 3 years from date of manufacture when operated at a max case temp of up to 90°C when properly installed and under normal conditions of use. See <u>aceleds.com</u> for complete warranty policy.

E328847 LVLE

3401 Avenue D, Arlington, TX 76011 • 800-375-6355 • www.aceleds.com

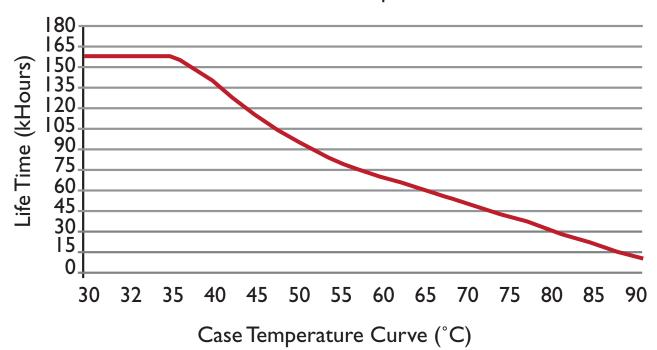


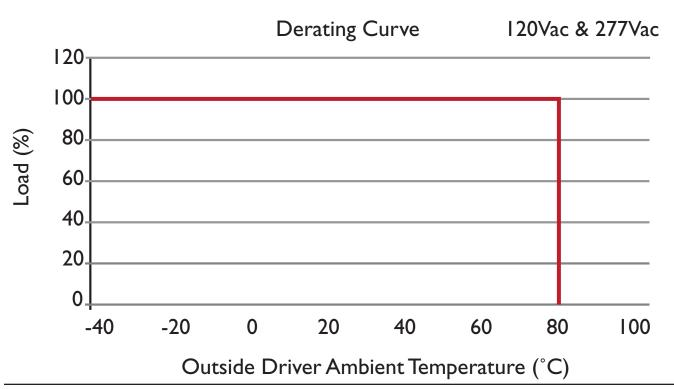


AC-84CD2I00ATFY AC84CD2I00ATBFY

Performance Characteristics

Life Time v.s. Case Temperature Curve





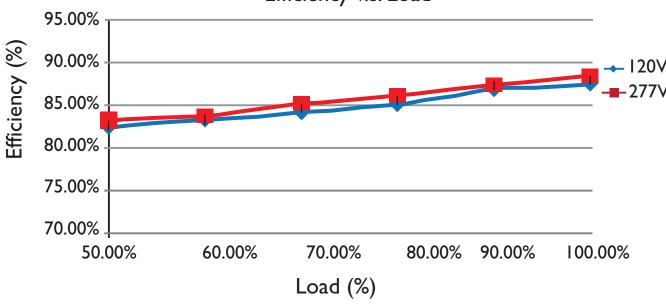
3401 Avenue D, Arlington, TX 76011 • 800-375-6355 • www.aceleds.com

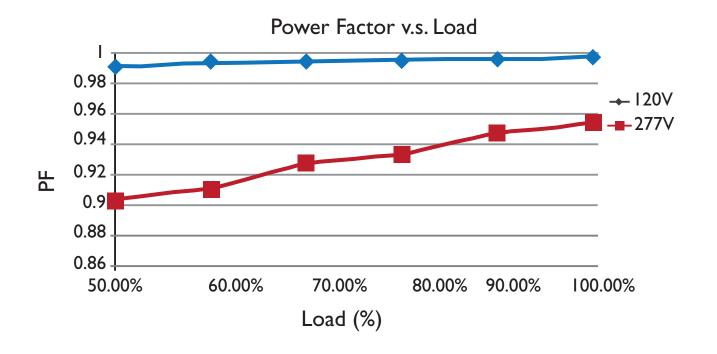


AC-84CD2100ATFY AC84CD2100ATBFY

Performance Characteristics







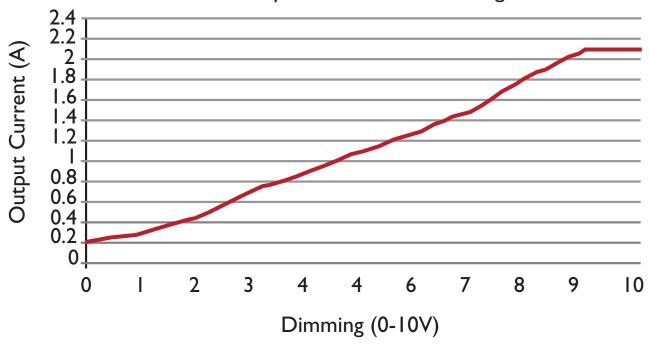
3401 Avenue D, Arlington, TX 76011 • 800-375-6355 • www.aceleds.com



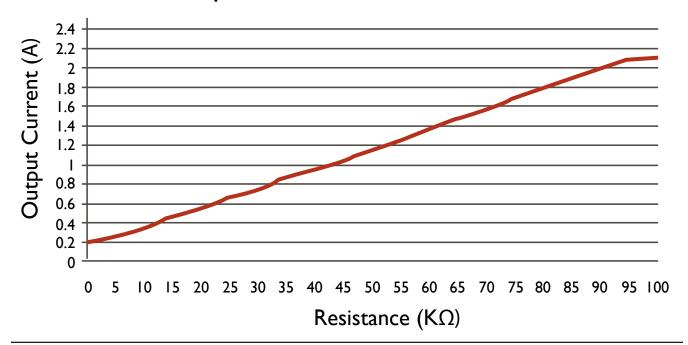
AC-84CD2I00ATFY AC84CD2I00ATBFY

Performance Characteristics

Output Current v.s. Dimming



Output Current v.s. Resistance



3401 Avenue D, Arlington, TX 76011 • 800-375-6355 • www.aceleds.com