EUM-240SxxxBx

Rev. C

Features

- Full Power at Wide Output Current Range (Constant Power)
- Adjustable Output Current (AOC) with NFC
- DALI-2 and D4i Certified
- 3-Timer-Modes Dimmable
- Dim-to-Off with Standby Power ≤ 0.5 W
- Always-on Auxiliary Power: 24Vdc,125mA,3W (Transient Peak Power up to 10W)
- Integrated 16Vdc Bus Power Supply based on DALI-2
- Integrated Power Monitoring with High Accuracy up to $\pm 1\%$
- Output Lumen Compensation
- End-of-Life Indicator
- Thermal Sensing and Protection for LED Module
- Input Surge Protection: DM 6kV, CM 10kV
- All-Around Protection: IUVP, IOVP, OVP, SCP, OTP
- IP66 / IP67 and UL Dry / Damp / Wet Location
- TYPE HL, for Use in a Class I, Division 2 Hazardous (Classified) Location
- 7 Years Warranty

Description



a 240W, constant-current, NFC programmable and IP66/IP67 rated LED driver

The *EUM-240SxxxBx* series is a 240W, constant-current, NFC programmable and IP66/IP67 rated LED driver that operates from 90-305Vac input with excellent power factor. Created for intra-luminaire solutions and health monitoring applications, this family provides integrated AC power monitoring with an auxiliary voltage and dim-to-off functionality for powering low voltage, wireless controls. The dimming control supports two-way communication via DALI-2 and complies with D4i. The high efficiency of these drivers and compact metal case enables them to run cooler, significantly improving reliability and extending product life. To ensure trouble-free operation, protection is provided against input surge, input under voltage, input over voltage, output over voltage, short circuit, and over temperature.

Models

Adjustable Output	Full-Power	Default	Input	Output	Max.	Typical	Power	ical Factor	Model Number
Current Range	Current Range (1)	Output Current	Voltage Range(2)	Voltage Range	Power	Efficiency (3)		220Vac	(5)
70-1050mA	700-1050mA	$100 \text{ m}\Delta$	90~305 Vac/ 127~300 Vdc	115~343 Vdc	240 W	94.0%	0.99	0.96	EUM-240S105Bx
105-1500mA	1050-1500mA	1050 mA	90~305 Vac/ 127~300 Vdc	80~229 Vdc	240 W	93.5%	0.99	0.96	EUM-240S150Bx
215-3500mA	2150-3500mA	2150 m	90~305 Vac/ 127~300 Vdc	35~111 Vdc	240 W	93.0%	0.99	0.96	EUM-240S350Bx ⁽⁴⁾
420-6700mA	4200-6700mA	4900 m	90~305 Vac/ 127~300 Vdc	18 ~ 57 Vdc	240 W	92.5%	0.99	0.96	EUM-240S670Bx ⁽⁴⁾

Notes: (1) Output current range with constant power at 240W.

(2) Certified input voltage range: UL, FCC 100-277Vac; otherwise 100-240Vac.

(3) Measured at 100% load and 220Vac input (see below "General Specifications" for details).

(4) SELV Output.

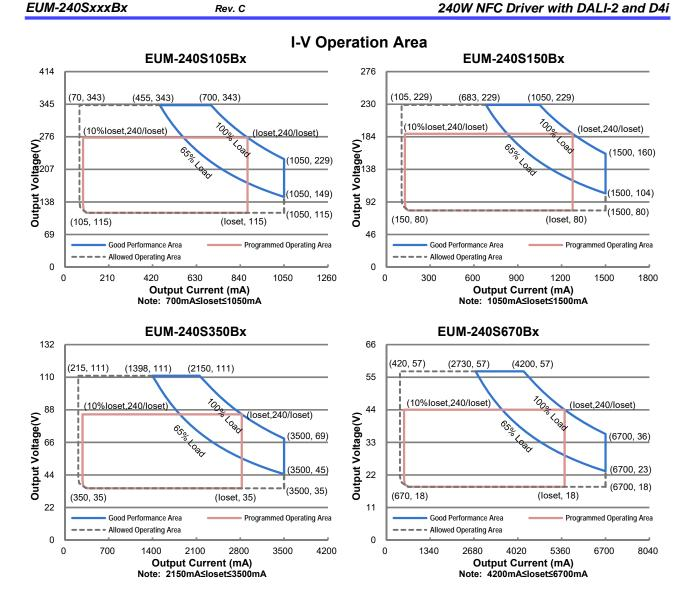
(5) x = G are UL Recognized, ENEC and CCC, etc. models; x = T are UL Class P models; x = B are BIS models.

1 / 15

All specifications are typical at 25 $^{\circ}\!\!\mathrm{C}$ unless otherwise stated.

Specifications are subject to changes without notice.

240W NFC Driver with DALI-2 and D4i



Input Specifications

Parameter	Min.	Тур.	Max.	Notes
Input AC Voltage	90 Vac	-	305 Vac	
Input DC Voltage	127 Vdc	-	300 Vdc	
Input Frequency	47 Hz	-	63 Hz	
Lashama Ourrant	-	-	0.75 MIU	UL8750; 277Vac/ 60Hz
Leakage Current	-	-	0.70 mA	IEC60598-1; 240Vac/ 60Hz
	-	-	2.5 A	Measured at 100%load and 120 Vac input.
Input AC Current	-	-	1.32 A	Measured at 100%load and 220 Vac input.
Inrush Current(I ² t)	-	-	4.39 A ² s	At 220Vac input, 25°C cold start, duration=1.74ms, 10%lpk-10%lpk. See Inrush Current Waveform for the details.

Specifications are subject to changes without notice.

2/15

All specifications are typical at 25 °C unless otherwise stated.

Fax: 86-571-86601139

EUM-240SxxxBx

Rev. C

Input Specifications (Continued)

Parameter	Min.	Тур.	Max.	Notes	
PF	0.9	-	-	At 100-277Vac, 50-60Hz, 65%-100% loa	
THD	-	-	20%	(156-240W)	
THD	-	-	10%	At 220-240Vac, 50-60Hz, 75%-100% load (180-240W)	

Output Specifications

Parameter	Min.	Тур.	Max.	Notes
Output Current Tolerance	-5%loset	-	5%loset	At 100%load condition
Output Current Setting(loset) Range				
EUM-240S105Bx EUM-240S150Bx EUM-240S350Bx EUM-240S670Bx	70 mA 105 mA 215 mA 420 mA	- - - -	1050 mA 1500 mA 3500 mA 6700 mA	
Output Current Setting Range with Constant Power EUM-240S105Bx EUM-240S150Bx EUM-240S350Bx EUM-240S670Bx	700 mA 1050 mA 2150 mA 4200 mA	- - - -	1050 mA 1500 mA 3500 mA 6700 mA	
Total Output Current Ripple (pk-pk)	-	5%lomax	10%Iomax	At 100%load condition. 20 MHz BW
Output Current Ripple at < 200 Hz (pk-pk)	-	2%Iomax	-	At 100%load condition. Only this component of ripple is associated with visible flicker.
Startup Overshoot Current	-	-	10%Iomax	At 100%load condition
No Load Output Voltage EUM-240S105Bx EUM-240S150Bx EUM-240S350Bx EUM-240S670Bx		- - -	400 V 290 V 120 V 75 V	
Line Regulation	-	-	±0.5%	Measured at 100%load
Load Regulation	-	-	±3.0%	
Turn-on Delay Time	-	-	0.5 s	Measured at all dimming modes except DALI-2,and 120-277Vac input,65%-100% Load
	-	-	1.0 s	Measured at DALI-2 dimming mode, and 120-277Vac input, 65%-100% Load
Temperature Coefficient of loset	-	0.03%/°C	-	Case temperature = 0°C~Tc max
24V Auxiliary Output Voltage	21.6 V	24 V	26.4 V	
24V Auxiliary Output Source Current	0 mA	-	125 mA	Return terminal is "DA–"
24V Auxiliary Output Transient Peak Current@ 6W	-	-	250 mA	250mA peak for a maximum duration of 2.2 ms in a 6.0ms period during which time the average should not exceed 125mA.
24V Auxiliary Output Transient Peak Current@10W	-	-	425 mA	425mA peak for a maximum duration of 1.3 ms in a 5.2ms period during which time the average should not exceed 125mA.

Specifications are subject to changes without notice.

All specifications are typical at 25 $^{\circ}\!\!\mathrm{C}$ unless otherwise stated.

Fax: 86-571-86601139 sale

EUM-240SxxxBx

Rev. C

Output Specifications (Continued)

Parameter	Min.	Тур.	Max.	Notes
Integrated DALI-2 Bus Power Supply Voltage	12 Vdc	16 Vdc	20 Vdc	Voltage is depending on loading.
Integrated DALI-2 Bus Power Supply Current	50 mA	-	60 mA	Return terminal is "DA–"

Notes: (1) DALI-2 bus power supply is enabled by default and can be disabled via programming interface. (2) DALI-2 bus power supply supports automatic shut-down and restart after short-circuit.

General Specifications

Parameter		Min.	Тур.	Max.	Notes
Efficiency at 120 V	ac input:				
EUM-240S105Bx					
	lo= 700 mA	89.0%	91.0%	-	
	lo=1050 mA	89.0%	91.0%	-	
EUM-240S150Bx					Measured at 100%load and steady-state
	lo=1050 mA	88.5%	90.5%	-	temperature in 25°C ambient;
	lo=1500 mA	88.5%	90.5%	-	(Efficiency will be about 2.0% lower if
EUM-240S350Bx					measured immediately after startup.)
	lo=2150 mA	88.0%	90.0%	-	measured immediately after startup.)
	lo=3500 mA	87.5%	89.5%	-	
EUM-240S670Bx					
	lo=4200 mA	87.5%	89.5%	-	
	lo=6700 mA	86.5%	88.5%	-	
Efficiency at 220 V EUM-240S105Bx					
	lo= 700 mA	92.0%	94.0%	_	
	lo=1050 mA	92.0%	94.0%	_	
EUM-240S150Bx	10 10000 11	02.070	01.070		
210010000	lo=1050 mA	91.5%	93.5%	_	Measured at 100%load and steady-state
	lo=1500 mA	91.0%	93.0%		temperature in 25°C ambient;
EUM-240S350Bx	10-1000 IIIA	51.070	33.070	-	(Efficiency will be about 2.0% lower if
L0101-2403330DX	lo=2150 mA	91.0%	93.0%	_	measured immediately after startup.)
	lo=3500 mA	90.5%	92.5%		
EUM-240S670Bx	10-3300 IIIA	90.570	92.570	-	
L0101-2403070DX	lo=4200 mA	90.5%	92.5%		
	lo=6700 mA	90.0%	92.0%	-	
Efficiency at 277 V EUM-240S105Bx		90.0%	92.0%	-	
EUIVI-2403103DX	lo= 700 mA	02 50/	04 59/		
	lo= 700 mA lo=1050 mA	92.5% 92.5%	94.5% 94.5%	-	
EUM-240S150Bx	AIII 0601 –01	92.3%	94.0%	-	
COM-2402120BX		00.00/	04.00/		Measured at 100%load and steady-state
	lo=1050 mA	92.0%	94.0%	-	temperature in 25°C ambient;
	lo=1500 mA	91.5%	93.5%	-	(Efficiency will be about 2.0% lower if
EUM-240S350Bx		0 4 504	00.50		measured immediately after startup.)
	lo=2150 mA	91.5%	93.5%	-	
	lo=3500 mA	90.5%	92.5%	-	
EUM-240S670Bx					
	lo=4200 mA	91.0%	93.0%	-	
	lo=6700 mA	90.0%	92.0%	-	
Power Metering Ac	curacy	-1%	-	1%	Measured at 220Vac input and 100%load
Standby Power		-	-	0.5 W	Measured at 230Vac/50Hz; Dimming off

Specifications are subject to changes without notice.

EUM-240SxxxBx

Rev. C

General Specifications (Continued)

Parameter	Min.	Тур.	Max.	Notes
MTBF	-	201,000 Hours	-	Measured at 220Vac input, 80%load and 25°C ambient temperature (MIL-HDBK- 217F)
Lifetime	-	101,000 Hours	-	Measured at 220Vac input, 80%load and 70°C case temperature; See lifetime vs. Tc curve for the details
Operating Case Temperature for Safety Tc_s	-40°C	-	+90°C	
Operating Case Temperature for Warranty Tc_w	-40°C	-	+75°C	Case temperature for 7 years warranty Humidity: 10% RH to 95% RH;
Storage Temperature	-40°C	-	+85°C	Humidity: 5%RH to 95%RH
Dimensions Inches (L × W × H) Millimeters (L × W × H)		.91 × 2.66 × 1.5 01 × 67.5 × 38		With mounting ear 8.58 × 2.66 × 1.52 218 × 67.5 × 38.5
Net Weight	-	1050 g	-	

Dimming Specifications

Ρ	arameter	Min.	Тур.	Max.	Notes
DA+, DA- High Level		9.5 V	16 V	22.5 V	
DA+, DA- Low Level		-6.5 V	0 V	6.5 V	
DA+, DA- C	DA+, DA- Current		-	2 mA	
Dimming	EUM-240S105Bx EUM-240S150Bx EUM-240S350Bx EUM-240S670Bx	10%loset	-	loset	700 mA ≤ loset ≤ 1050 mA 1050 mA ≤ loset ≤ 1500 mA 2150 mA ≤ loset ≤ 3500 mA 4200 mA ≤ loset ≤ 6700 mA
Output Range	EUM-240S105Bx EUM-240S150Bx EUM-240S350Bx EUM-240S670Bx	70 mA 105 mA 215 mA 420 mA	-	loset	70 mA ≤ loset < 700 mA 105 mA ≤ loset < 1050 mA 215 mA ≤ loset < 2150 mA 420 mA ≤ loset < 4200 mA

Safety & EMC Compliance

Safety Category	Standard
UL/CUL	UL8750,CAN/CSA-C22.2 No. 250.13
ENEC	EN 61347-1, EN 61347-2-13
CE	EN 61347-1, EN 61347-2-13 EN 301 489-1 EN 301 489-3 EN 300 330 EN 62479/EN 50663/EN 50665/EN 50364
UKCA	BS EN 61347-1, BS EN 61347-2-13 BS EN 301 489-1 BS EN 301 489-3 BS EN 300 330 BS EN 62479/BS EN 50663/BS EN 50665/BS EN 50364

Specifications are subject to changes without notice.

5/15

All specifications are typical at 25 $^{\circ}\!\!\mathrm{C}$ unless otherwise stated.

Fax: 86-571-86601139

EUM-240SxxxBx

Rev. C

Safety &EMC Compliance (Continued)

Safety Category	Standard			
СВ	IEC 61347-1, IEC 61347-2-13			
CCC	GB 19510.1, GB 19510.14			
PSE	J 61347-1, J 61347-2-13			
BIS	IS 15885(Part2/Sec13)			
global-Mark	AS/NZS 61347.1, AS/NZS 61347.2.13			
KS	KS C 7655			
EAC	ГОСТ Р МЭК 61347-1, ГОСТ ІЕС 61347-2-13			
NOM	NOM-058-SCFI			
EMI Standards	Notes			
BS EN/EN 55015/GB 17743/KN 15 ⁽¹⁾	Conducted emission Test &Radiated emission Test			
BS EN/EN 61000-3-2/GB 17625.1	Harmonic current emissions			
BS EN/EN 61000-3-3	Voltage fluctuations & flicker			
	ANSI C63.4 Class B			
FCC Part 15 ⁽¹⁾	This device complies with Part 15 of the FCC Rules. Operation is subject to the following two conditions: [1] this device may not cause harmful interference, and [2] this device must accept any interference received, including interference that may cause undesired operation.			
EMS Standards	Notes			
BS EN/EN 61000-4-2	Electrostatic Discharge (ESD): 8 kV air discharge, 4 kV contact discharge			
BS EN/EN 61000-4-3	Radio-Frequency Electromagnetic Field Susceptibility Test-RS			
BS EN/EN 61000-4-4	Electrical Fast Transient / Burst-EFT			
BS EN/EN 61000-4-5	Surge Immunity Test: AC Power Line: Differential Mode 6 kV, Common Mode 10 kV			
BS EN/EN 61000-4-6	Conducted Radio Frequency Disturbances Test-CS			
BS EN/EN 61000-4-8	Power Frequency Magnetic Field Test			
BS EN/EN 61000-4-11	Voltage Dips			
BS EN/EN 61547	Electromagnetic Immunity Requirements Applies To Lighting Equipment			
DALI-2 Standards	Notes			
DALI-2 ⁽²⁾	IEC 62386-101, -102 & -207			

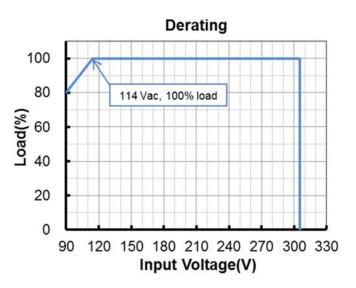
Notes: (1) This LED driver meets the EMI specifications above, but EMI performance of a luminaire that contains it depends also on the other devices connected to the driver and on the fixture itself.

(2) DALI parts: 101, 102, 150, 207, 250, 251, 252, 253.

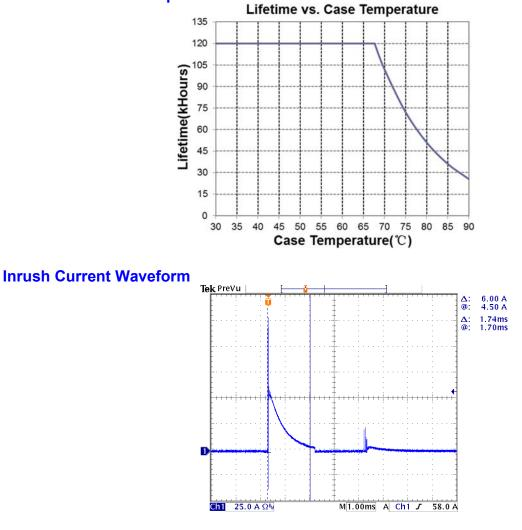
All specifications are typical at 25 $^{\circ}$ C unless otherwise stated.

Rev. C

Derating



Lifetime vs. Case Temperature



Specifications are subject to changes without notice.

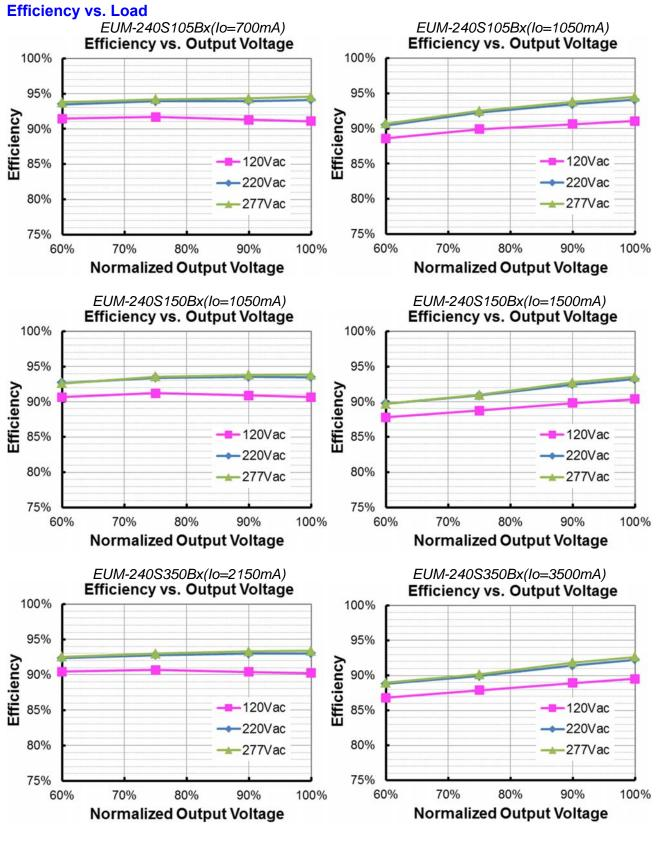
7/15

All specifications are typical at 25 $^{\rm C}$ unless otherwise stated.

EUM-240SxxxBx

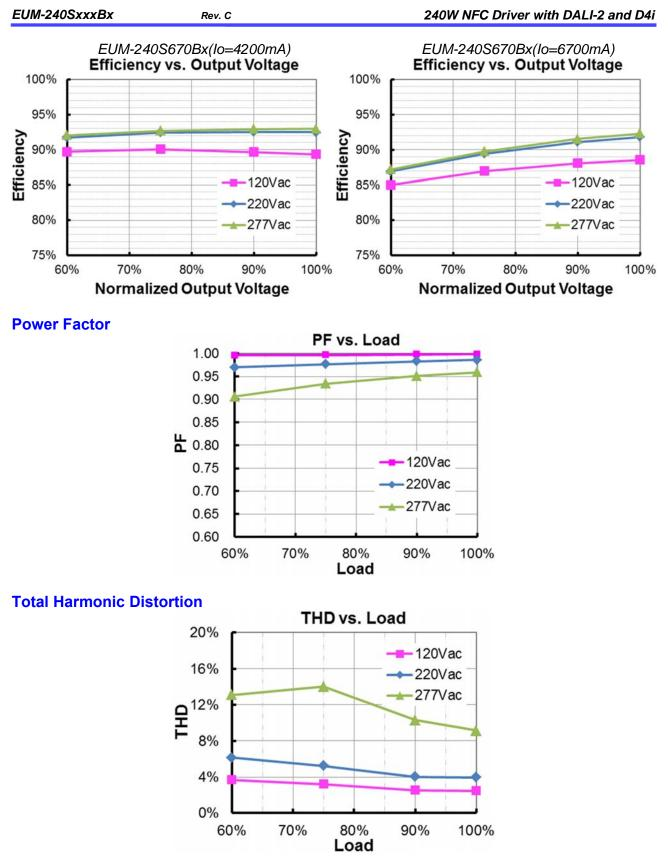
Rev. C

240W NFC Driver with DALI-2 and D4i



All specifications are typical at 25 °C unless otherwise stated.

Specifications are subject to changes without notice.



Specifications are subject to changes without notice.

9/15

All specifications are typical at 25 °C unless otherwise stated.

EUM-240SxxxBx

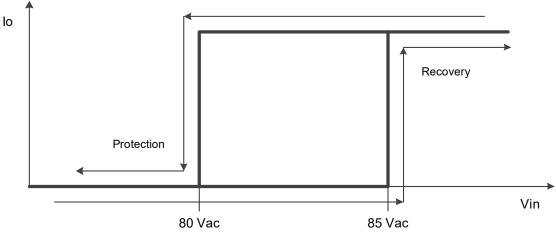
Rev. C

Protection Functions

Par	ameter	Min.	Тур.	Max.	Notes			
	R1 (Start derating)	-	1.67 kΩ	-	The output current starts to decrease linearly when the actual NTC resistance value is lower than R1, until R2 is reached.			
External Thermal Protection	R2 (Stop derating)	-	1.27 kΩ	-	When the actual NTC resistance value is lower than R2, the output current will stay at the programmed Protection Current Floor.			
	Protection	10%loset	20%loset	100%loset	10%loset > lomin (default setting is 20%)			
	Current Floor	Iomin	20%loset	100%loset	10%loset ≤ lomin (default setting is 20%)			
Over Temperature Protection		Decreases output current, returning to normal after over temperature is removed.						
Short Circuit P	Short Circuit Protection		Auto Recovery. No damage will occur when any output is short circuited. The output shall return to normal when the fault condition is removed.					
Over Voltage F	Protection	Limits output voltage at no load and in case the normal voltage limit fails.						
Input Under Voltage	Input Under Voltage Protection	70 Vac	80 Vac	90 Vac	Turn off the output when the input voltage falls below protection voltage.			
Protection (IUVP)	Input Under Voltage Recovery	75 Vac	85 Vac	95 Vac	Auto Recovery. The driver will restart when the input voltage exceeds recovery voltage.			
	Input Over Voltage Protection	310 Vac	320 Vac	330 Vac	Turn off the output when the input voltage exceeds protection voltage.			
Input Over Voltage Protection	Input Over Voltage Recovery	300 Vac	310 Vac	320 Vac	Auto Recovery. The driver will restart when the input voltage falls below recovery voltage.			
(IOVP)	Max. of Input Over Voltage	-	-	350 Vac	The driver can survive stabilized input over voltage conditions up to 350Vac for a total of 8 hours.			

Note: (1) The recommended NTC type is $10k\Omega$ NTC, Murata NCP18XH103J03RB.

• Input Under Voltage Protection Diagram

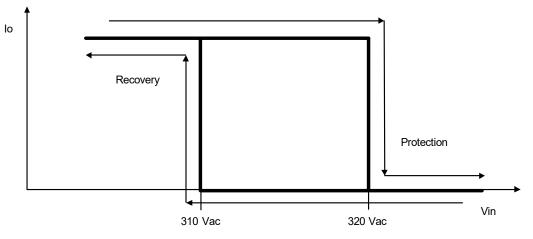


All specifications are typical at 25°C unless otherwise stated.

EUM-240SxxxBx

Rev. C

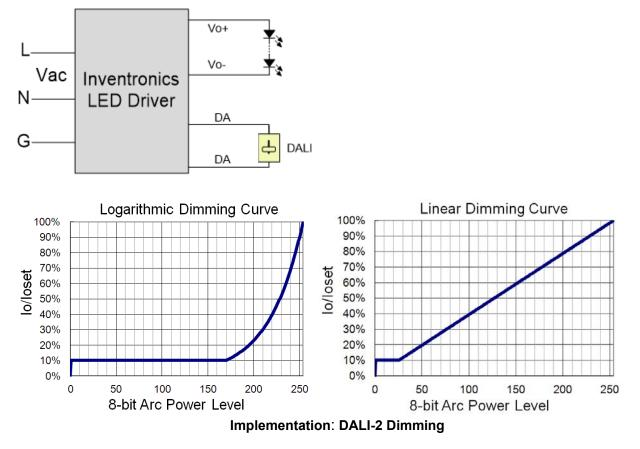
Input Over Voltage Protection Diagram



Dimming

• DALI-2 Dimming

The recommended implementation of the dimming control is provided below.



11/15

All specifications are typical at 25°C unless otherwise stated.

EUM-240SxxxBx

Rev. C

• Time Dimming

Time dimming control includes 3 kinds of modes, they are Self Adapting-Midnight, Self Adapting-Percentage and Traditional Timer.

- Self Adapting-Midnight: Automatically adjusts the dimming curve based on the on-time of past two days (if difference <15 minutes), assuming that the center point of the dimming curve is midnight local time.
- Self Adapting-Percentage: Automatically adjusts the on-time of each step by a constant percentage = (actual on-time for the past 2 days if difference <15 min) / (programmed on-time from the dimming curve).
- Traditional Timer: Follows the programmed timing curve after power on with no changes.

• Output Lumen Compensation

Output Lumen Compensation (OLC) may be used to maintain constant light output over the life of the LEDs by driving them at a reduced current when new, then gradually increasing the drive current over time to counteract LED lumen degradation.

End Of Life

End-of-Life (EOL) is providing a visual notification to a user that the LED module has reached the end of manufacturer-specified life and that the replacement is recommended. Once active, an indication is given at each power-up of the driver, which the driver indicates this through a lower light output during the first 1 minute before normal operation is continued.

Programming Connection Diagram



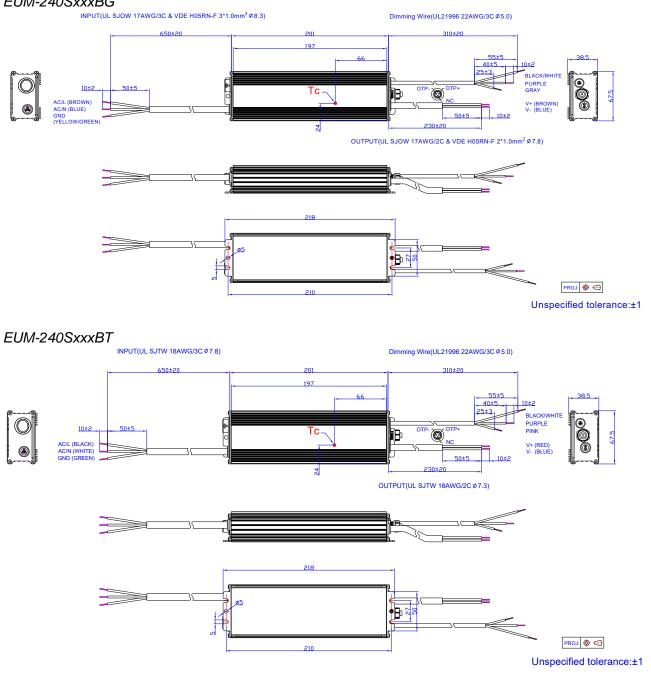
Note: The driver does not need to be powered on during the programming process.

Please refer to <u>PRG-NFC-H</u> or <u>PRG-NFC-D</u> (Programmer) datasheet for details.

Rev. C

Mechanical Outline

EUM-240SxxxBG

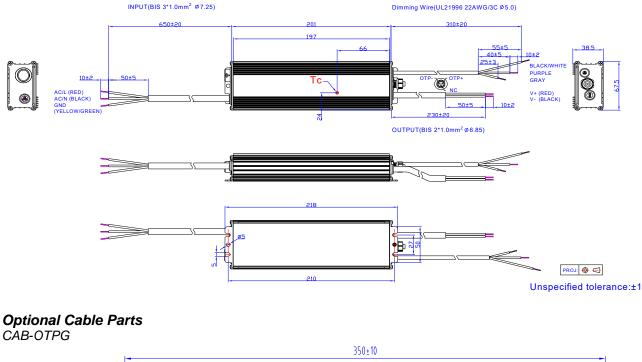


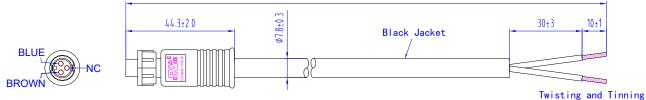
Rev. C

240W NFC Driver with DALI-2 and D4i

EUM-240SxxxBB

EUM-240SxxxBx





The external thermal protection cable used for the EUM series drivers can be supplied by Inventronics, please contact the sales for ordering if necessary. For the details of cable, please refer to <u>CAB-OTPG</u> (Cable) datasheet.

RoHS Compliance

Our products comply with reference to RoHS Directive (EU) 2015/863 amending 2011/65/EU, calling for the elimination of lead and other hazardous substances from electronic products.

14/15

EUM-240SxxxBx

Rev. C

Revision History

Change	Rev.	Description of Change						
Date Rev.		Item	From	То				
2020-07-07	А	Datasheet Release	1	/				
		Product Photograph	/	Updated				
		EAC logo	/	Added				
2021-06-02	В	NOM logo	/	Added				
		Safety &EMC Compliance	/	Updated				
		Mechanical Outline	/	Updated				
		UKCA logo	/	Added				
2022-01-22	0	0	global-mark logo	/	Updated			
2022-01-22	С	Safety &EMC Compliance	/	Updated				
		Mechanical Outline	1	Updated				

Specifications are subject to changes without notice.

www.inventronics-co.com

15/15

All specifications are typical at 25 $^{\circ}$ C unless otherwise stated.