





Page 1 of 5



# **KT-CLED60PS-M1-8CSB-VDIM** LED CANOPY LIGHT FIXTURE

## DESCRIPTION

General Purpose LED Canopy Light | Power Select 60/50/40W | Color Select 3000/4000/5000K | 120-277V Input | Bronze Housing

## **APPLICATION**

Ceiling mounted outdoor illumination needs, such as parking garages, covered walkways, entrance areas, etc.





### **PRODUCT FEATURES**

- Keystone Power Select technology (60/50/40W)
- Keystone Color Select technology (3000/4000/5000K)
- · Familiar, low profile design ideal for a wide range of new and replacement installations
- · Heavy duty die cast aluminum housing with a modern aesthetic and (3) 1/2" NPT threaded conduit hubs
- Suitable for standard junction box mounting or 3/4" NPT pendant mounting
- Built in dusk to dawn photocell behind translucent 3/4" threaded plug with anti-yellowing agent
- Impact resistant, polycarbonate diffuser with 160° parking garage distribution. Perfect for low mounting applications
- Suitable for California Title 24 (Part 6) code compliance requirements when used with suitable sensor / control device(s)

- Optional 110° canopy distribution diffuser available. Perfect for high mounting applications
- Compatible with KTS-MW3-12V-PKO, quick install bi-level occupancy sensor accessory available
- Compatible with KTSL-FC4-12V-PKO, Smart Loop Bluetooth wireless controller accessory available
- Powered by Keystone LED 0–10V dimming driver
- Ambient operating temperature: -40°C/-40°F to 50°C/122°F
- UL certified for wet locations, IP65 rated
- Power Factor: > 0.95
- THD: < 20%
- L70 @ >100,000 hrs @ 25°C/77°F ambient fixture temperature
- Meets FCC Part 15, Part B, Class A standards for conducted and radiated emissions

### **PERFORMANCE SPECIFICATIONS**

Catalog Number	Selectable Wattage	Selectable CCT	Lumens	Efficacy	Input Voltage	Dimming	CRI	Distribution Pattern	Photocell Included	Nominal Size	Housing Color	Legacy Equivalent					
		3000K	7500	125 lm/W													
	60W	4000K	8400	140 lm/W													
		5000K	7800	130 lm/W													
		3000K	6250	125 lm/W													
KT-CLED60PS-M1-8CSB-VDIM	50W	4000K	7000	140 lm/W	120-277V	0-10V	>80	160°	Yes	10" square	Bronze	250W MH					
		5000K	6500	130 lm/W													
		3000K	5000	125 lm/W													
	40W	4000K	5600	140 lm/W													
		5000K	5200	130 lm/W													

Note: Preset to highest lumen output (60W/5000K)

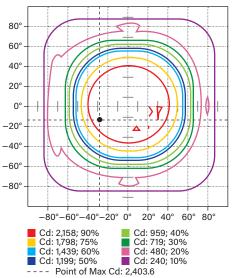
Note: Color uniformity: CCT (Correlated Color Temperature) range as per guidelines outlined in ANSI C78.377-2017



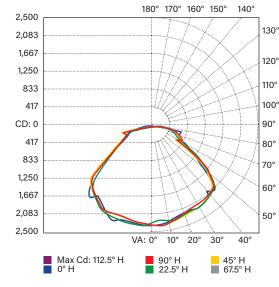


# KT-CLED60PS-M1-8CSB-VDIM LED CANOPY LIGHT FIXTURE

#### **PHOTOMETRIC SPECIFICATIONS ISOCANDELA PLOT**



#### POLAR CANDELA DISTRIBUTION



#### ZONAL LUMEN SUMMARY

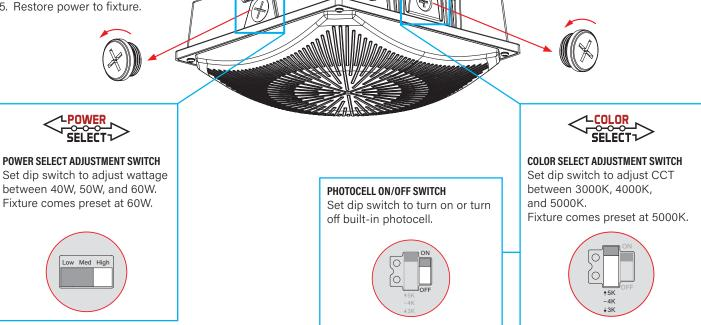
'n OR ĔČΤι

2011/12 20				
Zone	Lumens	% Luminaire		
0-30	1,903.5	24.7%		
0-40	3,296.9	42.8%		
0-60	5,945.7	77.2%		
60-90	1,530.4	19.9%		
70-100	887.7	11.5%		
90-120	180.4	2.3%		
0-90	7,476.1	97.0%		
90-180	229.2	3.0%		
0-180	7,705.3	100%		

### POWER SELECT (WATTAGE) AND COLOR SELECT (CCT) ADJUSTMENT

This fixture is equipped with field-adjustable Keystone Power Select and Color Select technology.

- 1. Ensure power is off to the fixture.
- 2. Remove knockouts.
- 3. Adjust dip switches to desired settings.
- 4. Replace knockouts.
- 5. Restore power to fixture.



Keystone Technologies • Philadelphia PA • Phone (800) 464-2680 • www.keystonetech.com Specifications subject to change. Last revised on 10.25.23

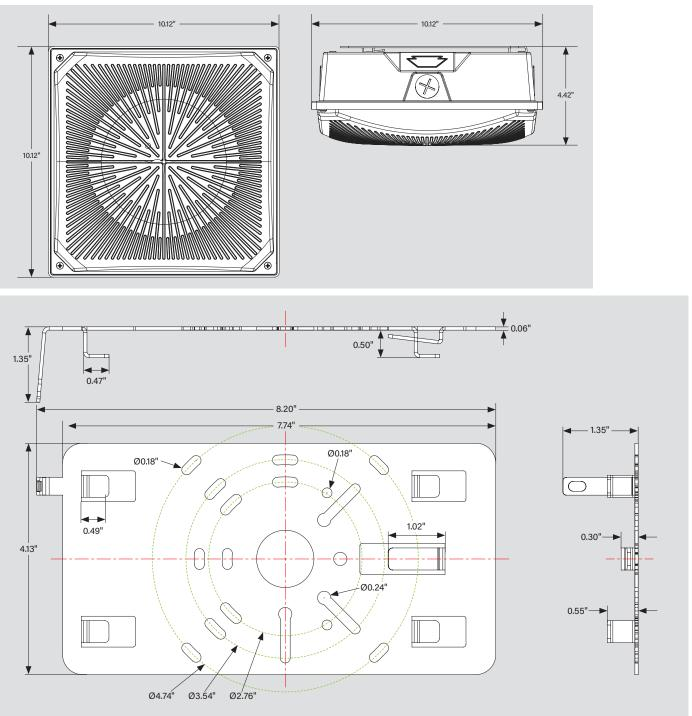






# KT-CLED60PS-M1-8CSB-VDIM LED CANOPY LIGHT FIXTURE

DIMENSIONS



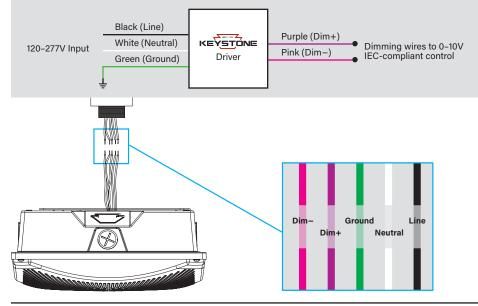






# KT-CLED60PS-M1-8CSB-VDIM LED CANOPY LIGHT FIXTURE

#### WIRING DIAGRAMS



## ACCESSORIES

#### **SENSORS / CONTROLLERS**

Factory-Installable OR Field-Installable (field-installable purchased separately)

$\checkmark$	SUFFIX*	CATALOG NUMBER	DESCRIPTION	UPC	EASY CODE
	/FC4	KTSL-FC4-12V-PKO	Bluetooth mesh wireless screw-in low voltage fixture controller of SmartLoop system; 12V; 0–10V dimming	843654149066	RUN-10
	/MW3	KTS-MW3-12V-PKO	Screw-in microwave sensor for round high bays; Preset for 10 min hold time, $\infty$ standby time at 50% dim, daylight disabled	843654135212	TRM-32
		Received these states and the second states			
	w-in Fixture Co TSL-FC4-12V-				

#### **LENSES**

Factory-Installable OR Field-Installable (field-installable purchased separately)

$\checkmark$	SUFFIX*	CATALOG NUMBER		DESCRIPTION	UPC	EASY CODE
	/L110	KT-CLED-LENS-M1-110-KIT	110° beam angle	lens for 10" square canopy	843654152004	AHD-34
- Jan						
			7			
			$\otimes \setminus$			
		1.				
110° KT-CLI	Beam Angle L ED-LENS-M1-1	₋ens 110-KIT				





Surface/Pendant Mount KT-CLED-SM-1-KIT-W

# KT-CLED60PS-M1-8CSB-VDIM LED CANOPY LIGHT FIXTURE

#### **MOUNTS AND BRACKETS**

#### Field-Installable / Field-Use ONLY (purchased separately)

iona oco onen (paronacoa			
CATALOG NUMBER	DESCRIPTION	UPC	EASY CODE
KT-CLED-BP-15	15" mounting back plate for canopy fixture; Bronze	843654152028	FHA-85
KT-CLED-SM-1-KIT	Surface mount / pendant mount kit, used on Series 1 Canopy Fixtures, attaches to pre- installed mounting plate; Bronze	843654160368	HRA-27
KT-CLED-SM-1-KIT-W	Surface mount / pendant mount kit, used on Series 1 Canopy Fixtures, attaches to pre- installed mounting plate; White	843654160375	ZDU-78

' Mounting Back Plate Surface/Pendant Mount KT-CLED-BP-15 KT-CLED-SM-1-KIT

\* For factory installation of accessory, add suffix to fixture part number (see ordering examples and instructions on last page of spec sheet).

#### FIXTURE ORDERING INFORMATION

ORDER CODE	UPC	EASY CODE	DLC PRODUCT ID
			S-0AXF86
KT-CLED60PS-M1-8CSB-VDIM	843654151953	TDT-55	S-U07Y3A
			S-TU8M9J

### FIXTURE CATALOG NUMBER BREAKDOWN

# KT-CLED60PS-M1-8CSB-VDIM

- Keystone Technologies
  Canopy Light Fixture
- 7 Series 1
- 8 80 CRI

11 0-10V Dimming

Color Select Technology

Color Select 3000/4000/5000K

9

10

- 3 LED Technology
- 4 Max Wattage
- 5 Power Select 60/50/40W
- 6 Medium Size

#### **ORDERING EXAMPLES**

FIXTURE WITH MULTIPLE FACTORY-INSTALLED ACCESSORIES\* KT-CLED60PS-M1-8CSB-VDIM/FC4/L110

FIXTURE WITH SINGLE FACTORY-INSTALLED ACCESSORY KT-CLED60PS-M1-8CSB-VDIM/FC4

FIXTURE WITH NO FACTORY-INSTALLED ACCESSORIES KT-CLED60PS-M1-8CSB-VDIM

#### KEYSTONE FIXTURE CATALOG NUMBER KT-CLED60PS-M1-8CSB-VDIM

SUFFIX /L110

SENSORS / CONTROLLERS				
$\checkmark$	SUFFIX	CATALOG NUMBER		
$\checkmark$	/FC4	KTSL-FC4-12V-PKO		
LE	VSES			

CATALOG NUMBER

KT-CLED-LENS-S1-110-KIT

\* When ordering more then one factory-installed accessory, use multiple suffixes as shown in the ordering examples above. **Note:** All accessories can also be ordered separately for field installation using just their regular Catalog Number, UPC, or Easy Code. SELECT

Keystone Technologies • Philadelphia PA • Phone (800) 464-2680 • www.keystonetech.com Specifications subject to change. Last revised on 10.25.23