

SERIES

# 70W Micro Slim

**Universal Voltage Models** 

# **ELECTRONIC HID BALLASTS**

**Case Material: Polycarbonate** 

Output

Input	
Nominal Voltage	Universal 120V to 277V
Frequency	50/60Hz
Line Regulation	± 5% output variation over full input range
Power Factor	> 0.95
Total Harmonic Distortion	< 10%

Output				
Lamp Operating Frequency	165Hz Square Wave			
Lamp Current C.F.	<1.3			
Ordering Information				

Ordering Information	
Standard Case Quantity	50 Units
Unit Weight/Case Weight	0.54 lbs/29.5 lbs.

# **ELECTRICAL SPECIFICATIONS**

Watts	Hatch Part Number	Description	Lamp Types/ ANSI Codes	Voltage Range	Nominal Input Power	Input Current/ Input Voltage	Max. Remote Distance (ft)
70	MC70-1-F-UNNS	70 Watt Universal Micro Slim w/Feet and Leads out Opposite sides	M/C85, M/C98, M/C39, M/C143 Ceramic MH	Wide Range Input 108-305VAC	78 Watts	.65 Amps @ 120V .37 Amps @ 208V .32 Amps @ 240V .28 Amps @ 277V	25
	MC70-1-T-UNNS	70 Watt Universal Micro Slim Track w/Leads out Opposite Sides					
	MC70-1-F-UNNSL	70 Watt Universal Micro Slim w/Feet and Leads out One side					
	MC70-1-T-UNNSL *Not Shown	70 Watt Universal Micro Slim Track w/Leads out One Side					

#### **PRODUCT FEATURES:**

- Thermal protection
- Approved for recessed use
- Micro Processor Controlled
  - Safety Shut Down Features
  - Superior Hot Lamp Restrike Characteristic
- Low Voltage Lamp Shutdown
- Sound Rated: A
- Minimum Starting Temperature: -30°C
- Maximum Case Temperature: 80°C
- Complies with FCC Part 18 (Class B) Consumer limits
- Up to 5 Year Warranty
- Lamp end-of-life protected

### -Transient Protection Meets ANSI/IEEE C62.41 Cat A

- Short Circuit Protection
- Open Circuit/No Lamp/ Hot Lamp Shutdown, Retry and Ignition Failure Protection:

Ignition failure shutdown in 5 seconds followed by multiple timed restrikes with lamp ignition or timed shutdown until power is reset (restrike timing is lamp wattage dependent)

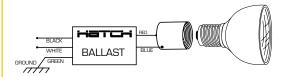
#### **APPROVALS:**



Type 1 Outdoor



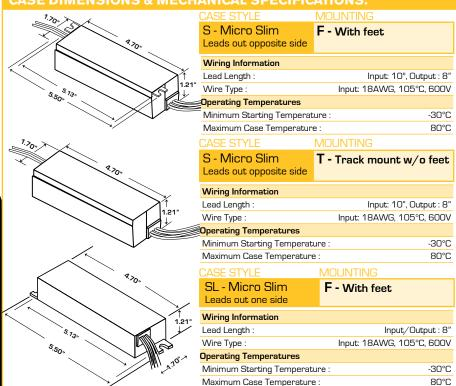
## **WIRING DIAGRAMS:**



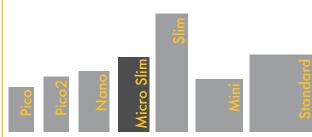
### **MOUNTING DIAGRAM:**



## CASE DIMENSIONS & MECHANICAL SPECIFICATIONS:



### **CASE STYLE SIZE CHART:**



Each case style listed in the Size Chart represents a side lead model with no mounting feet. All HATCH E-HID Ballasts are available in several mounting and wiring configurations, each with slightly different dimensions from those listed in the chart.

