QUICKTRONIC® HELIOS™ T5HO **Dimming (0-10V) Systems**



Fluorescent Controllable **Lighting Systems**

Professional Series

Lamp / Ballast Guide

54W T5 - PENTRON® HO lamps* 1-lamp QT1x54PH0-DIM 2-lamp QT2x54PH0-DIM

Also operates: FT55DL, FPC55

Not to be used with Energy Saving T5H0 lamps

Key System Features

- 100-1% Dimming range
- QUICKSENSE® ballast technology (end-of-lamp-life sensing)
- PROStart® programmed rapid start
- QUICK 60+® warranty
- 0-10V Control
- · Anti-flash circuitry turns on in dimmed mode
- · High luminous efficacy
- High power factor
- · Low harmonic distortion
- · Lightweight
- · UL, CSA, FCC
- · RoHS compliant
- · Lead-free solder and manufacturing process

SYLVANIA QUICKTRONIC HELIOS T5HO Dimming ballasts operate PENTRON® HO, PENTRON HO Circline, and DULUX® L T5 lamps over a wide (100-1%) dimming range.

QUICKTRONIC HELIOS T5HO ballasts are appropriate for architectural dimming as well as lighting management for energy conservation through daylight harvesting or building automation. They are compatible with common 0-10V dimming controls.

These ballasts provide nearly twice the light output (188%) of T8 systems, with the same number of lamps, allowing many new design options. One lamp fixtures can now be used in place of two lamp models.

QUICKTRONIC HELIOS T5HO ballasts are available in one and two lamp models in 120V and 277V to cover a wide range of applications. The ballasts are RoHS compliant, featuring lead free solder and manufacturing process.



Setting the standard for quality, QUICKTRONIC HELIOS T5HO systems are also covered by the QUICK 60+ warranty, the first and most comprehensive system warranty in the industry.

System Information

PROStart ballasts provide optimum starting conditions to provide up to 100,000 switching cycles for use on occupancy sensors and building control systems.

QUICKSENSE ballast technology helps to protect against overheated bases and sockets, as well as cracking of the glass wall. and uses dynamic end-of-lamp-life sensing, over the entire dimming range, to avoid false shutdowns caused by some static sensing methods. QUICKSENSE ballast technology will auto-reset when the end-of-life lamps are replaced with new ones.

QUICKTRONIC HELIOS T5HO ballasts are available in a 30 x 30 mm profile, and PENTRON lamps are designed to provide peak performance at 35°C fixture ambient, allowing for smaller and more innovative fixtures.

For daylight harvesting or building automation applications, standard low voltage (0-10V, class 1 or 2) are used to control the lighting system. In this daylight harvesting example, each lighting fixture (or fixture row) is controlled by it's own photosensor; regulating the light output to compensate for changes in natural daylight.

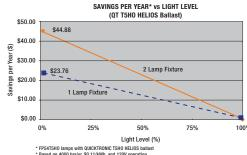
A complete OSRAM SYLVANIA System Performance Guide showing performance characteristics of lamps and ballasts is available upon request.

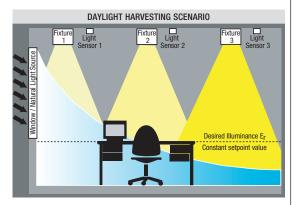
Application Information

SYLVANIA QUICKTRONIC **HELIOS T5H0 ballasts**

are ideally suited for:

- · Architectural dimming
- Occupancy sensors
- · Daylight harvesting
- · Energy management
- · Load shedding



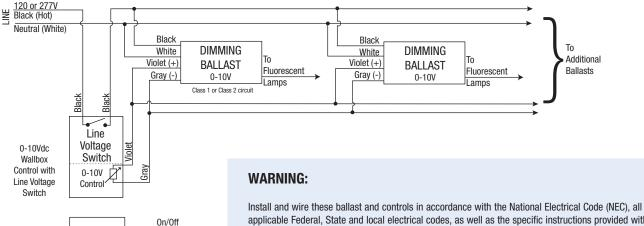


SPECIFICATION DATA				
Catalog #	Date	Туре		HELIOS
Project	Prepared by			HELIUS
Comments				Wiring Examples
0-10V Dimming Control	Wiring for QUICKTRONIC® H	HELIOS™ Systems	RoHS	

Wallbox Style Control Wiring Example

0-10V Dimming Ballasts

Wallbox Style Control Wiring Example



Install and wire these ballast and controls in accordance with the National Electrical Code (NEC), all applicable Federal, State and local electrical codes, as well as the specific instructions provided with the 0-10Vdc compatible control that you purchased. <u>Installation should be performed by qualified personnel only.</u>

These instructions are guidelines only. Installation may vary for different controls/fixtures/ applications. Be sure to follow the control instructions and all applicable codes and standards when installing dimming systems.

Please contact controls manufacturer listed in the OSRAM SYLVANIA Inc. controls cross reference for compatible controls and instruction wiring

NOTE: HELIOS Dimming ballasts source < 0.5mA (0-10VDC control input)

Photo Sensor 0-10V Wiring Example

Switch (120/277V)

Slide Dimmer

0-10V

0-10V Dimming Ballasts Standard Line Voltage Photo Sensor 0-10V Wiring Example Switch 120 or 277V Black Black (Hot) Neutral (White) Black Black **DIMMING DIMMING** White White Additional To Violet (+) Violet (+) **BALLAST BALLAST** Ballasts Fluorescent Fluorescent Gray (-) Gray (-) 0-10V 0-10V Lamps Lamps Class 1 or Class 2 circuit Photo 0-10V Sensor 0-10V

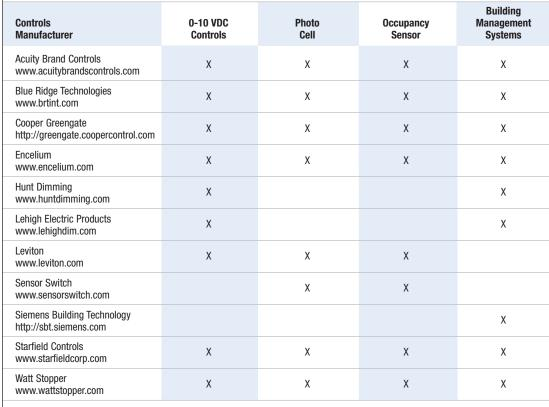
SPECIFICATION DATA

Catalog #	Date	Туре	0.10
Project	Prepared by		U- I U volt
Comments			Controls List

QUICKTRONIC® HELIOS™ 0-10V Controls Information

RoHS

Controls Guide



These 0-10V controls listed to the left operate in conjunction with SYLVANIA QUICKTRONIC® PROFESSIONAL **HELIOS™** Dimming Electronic Ballast:

T5H0 Dimming Ballast 49671 QT1x54/120PHO-DIM 49672 QT1x54/277PH0-DIM 49673 QT2x54/120PHO-DIM 49674 QT2x54/277PHO-DIM

CF Dimming Ballast 51836 QTP2x26CF/UNV DIM-DM

Please contact controls manufacturers to order/specify controls. For the latest controls list go to www.sylvania.com Also for more information, refer to the LCA (Lighting Controls Association) site: http://lightingcontrolsassociation.org

> **OSRAM SYLVANIA National Customer Service and Sales Center** 1-800-LIGHTBULB (1-800-544-4828) www.sylvania.com

\ ∭_ the system solution®

Control Specifications/model numbers may change. Please consult manufacturers listed for their latest control models and to order their controls.

Galalog #	Date
Project	Prepared by

Data

Comments

Catalog #

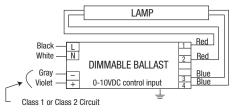
HELIOS™ (0-10V) T5HO Controllable Lighting Systems



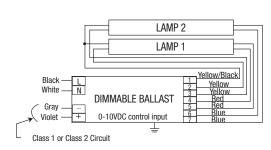
Item Number	Description	Input Voltage (VAC)	Input Current (AMPS)	Lamp Type	Rated¹ Lumens (lm)	No. of Lamps	Ballast ¹ Factor (BF)	System¹ Lumens	Input¹ Wattage (W)	System Efficacy (Im/W)	BEF ²
49671	QT1x54/120PHO-DIM 20-Pack	120	0.54	FP54T5H0	5000	1	1.00 0.01	5000 50	62 8	81	1.61
49672	QT1x54/277PHO-DIM 20-Pack	277	0.23	FP54T5H0	5000	1	1.00 0.01	5000 50	61 8	82	1.64
49673	QT2x54/120PH0-DIM 20-Pack	120	1.07	FP54T5H0	5000	2	1.00 0.01	10,000 100	120 18	83	0.83
49674	QT2x54/277PHO-DIM 20-Pack	277	0.45	FP54T5H0	5000	2	1.00 0.01	10,000 100	117 18	85	0.85

1 At 35°C lamp ambient temperature

2 Ballast Efficiency Factor (BEF) shown = (Ballast Factor x 100) divided by Input Power



QUICKTRONIC 1x54PHO-DIM



Type

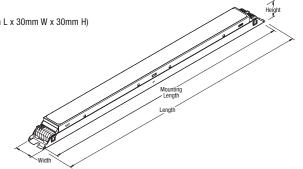
QUICKTRONIC 2x54PH0-DIM

Dimensions: Overall: 16.73" L x 1.18" W x 1.18" H (425mm L x 30mm W x 30mm H) Mounting: 16.34" (415mm) Wiring: Push-in connectors

Product Weight:

Quantity: 20 pcs./case (no leads provided) Weight: 1.0 lbs ea. (approx.)

Use 18AWG solid copper wire only



Item Number — 49673 QT 2 x 54 / 120 PH0-DIM — System Type – PH0-DIM QUICKTRONIC PROFESSIONAL — Line Voltage — Primary Lamp Wattage

Specifications

Performance Guide

Starting Method: Programmed Rapid Start Circuit Type: Series

T5H0 HELIOS™ (0-10V)

Data based upon SYLVANIA PENTRON® lamps shown. QUICKTRONIC® HELIOS™ dimmable ballasts are also compatible with other lamp manufacturer's equivalent lamp types that meet ANSI standards. Not to be used with Energy Saving T5HO lamps.

Lamp Frequency: >42 kHz Lamp CCF: Less than 1.7

Starting Temp: 50°F (10°C) minimum Input Frequency: 60 Hz

Low THD: <10%
Power Factor: >98%

Voltage Range: $\pm 10\%$ of Rated Input

UL Listed Class P, Type 1 Outdoor CSA Certified

70°C Max Case Temperature FCC 47CFR Part 18 Non-Consumer

Class A Sound Rating RoHS Compliant⁴

ANSI C62.41 Cat. A Transient Protection Dynamic End-of-Lamp-Life Sensing Remote Mounting (Max. wire length from ballast case to lampholder): up to 7 feet

- Data based on PENTRON HO lamp type. See the SYLVANIA QUICKTRONIC Electronic Ballast Technology & Specification Guide for other lamp combinations.
- 4 Complies with European Union Restriction of Hazardous Substances Directive (Directive EC 2002/95)

Dimming Control Specs.

Dimming Control: 0-10VDC two wire control (10V = full output, 0V = minimum output)

Line Voltage Protection: Ballast operates at 90% RLO if line voltage is inadvertently applied to control leads. Ballast will source up to 0.5mA for control purposes. May be wired as Class 1 or Class 2 circuit.

QUICKTRONIC HELIOS™ ballasts are compatible with a wide range of 0-10V controllers available from various manufacturers.

System Life / Warranty

QUICKTRONIC products are covered by the QUICK $60+^{\circ}$ warranty, a comprehensive lamp and ballast system warranty. For additional details, refer to the QUICK 60+ warranty bulletin.

OSRAM SYLVANIA National Customer Service and Sales Center 1-800-LIGHTBULB (1-800-544-4828) www.sylvania.com

Specifications subject to change without notice.